### **Imagine your holidays**



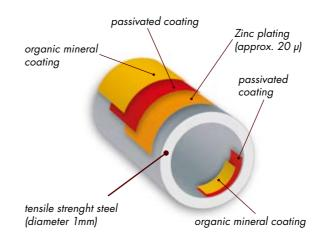
#### Value for money & quality are paramount with EUROVENT


EUROVENT products are constantly evolving according to the latest technological advances, the textile trends and to improve customer satisfaction. We never leave anything to chance: our materials are very carefully chosen and our products are manufactured to the highest standards. We do all of these things because we know that your awning is bound to come with you for many years. Our constant efforts and improvements will ensure that your EUROVENT awning will exceed your expectations.

Awnings	
Soleria	4
Sancerre	5
Porches	
Chamonix	6
Véranda / Anjou	7
Motor Annexes	
Autovilla	8
Coachmann	8
Bivouac Car	8
Lightweight porches	
Space light	9
Sierra	9
Sun Canopies	
Lubéron / Solette / Solette DeLuxe	10
Annexes	
Tall Annexe	11
Bedroom Annexe	11
Determine the right size of your awning	12

# **EUROVENT** quality features

Those technical details that make the difference





Patterned Roof > on Soleria and Sancerre



Fibre glass frame > option for Soleria and Sancerre



Corner joint > in reinforced plastic material



> optimum placing of rafter poles



Adjustable pegging straps



Covered zips > to prevent rainwater




Press studded flaps > to retain rolled back doors



Storm guying points > on Monaco, Sancerre



Draught skirt + wheel arch cover



Welded PVC eyelets on mudflap > allows mudflap to be pegged down for improved weather protection



#### 100 % acrylic walls, patterned roof, a real fair price

- Depth 240 cm + 30 cm canopy with vertical front wall
- The front wall is made of 2 removable panels with a central zip. Door access is available on either side
- Both side walls are removable and interchangeable and have large and clear windows with curtains
- Walls 100 % acrylic, patterned roof 100 % coated polyester
- Steel or fibre glass frame
- Available in all sizes B-L and in three colours : blue, green and red
- Tall and bedroom are available in each colour
















### Patterned roof, mosquito-net and a new frame grip to ease setup

- Depth 250 cm + 30 cm canopy with vertical front wall
- The front wall is made of 2 removable panels with a central zip ventilation
- Side walls are removable and interchangeable. One side features a mosquito net with a large zipped transparent cover. Both sides have curtains.
- Walls 100 % acrylic, patterned roof 100 % coated polyester
- New for 2009, the steel frame is equipped with a grip to ease tending and setup. A fibre glass frame is available.
- Available in all sizes B-L and in three colours : blue, green and red
- Tall and bedroom annexe are available in each colour













Depth 250 cm, width 245 cm, adjustable rear height from 235 to 250 cm

The front wall is removable

The left side panel is removable.

Both side panels have large windows with curtains, and door access is available on either side.

- Walls 100% acrylic, roof 100% coated polyester
- Frame in anodised aluminium
- Available in two colours : blue and green
- Tall and bedroom annexes are available in each colour







2.50M

#### Large and comfortable 100% Acrylic Walls Alloy frame

Depth 250 cm, width 350 cm

3 removable and interchangeable panels offer different door positions

■ Walls 100% acrylic, roof 100% coated polyester

Frame in anodised aluminium

available in two colours; blue and green

Tall and bedroom annexes are available in each colour









1.80M

### A choice of three different colours, a real fair price

- Depth 180 cm, width 220 cm
- Walls and roof in polyester
- Steel frame
- The removable front wall features a large window with curtains
- One side panel with doorway, fitting on either side
- Available in three different colours : blue, red or green





- Depth 245 cm + 340 cm to fit motor caravans with side or rear door from 240 to 275 cm height
- 100 % acrylic walls, roof in coated polyester
- Steel frame
- The front wall is removable, features two windows with curtains and can be used in veranda style
- Side walls feature a doorway, have a window with curtains and are removable. The left side panel has a mosquito net with a zipped cover
- Tall and bedroom annexes are available

# **A**utovilla

#### 100 % acrylic

- Depth 240 cm, width 330 cm to fit motor caravans with side or rear door from 240 to 275 cm height
- Other features : see Coachmann



## Bivouac car

#### Large and ultralight tunnel annexe

- Depth 300 cm, width 300 cm, height 200 cm
- 100 % lightweight polyester
- Front canopy, rear panel, 2 ventilated windows
- Ideal for small motorhomes, hatchback cars...



# **Lightweight Porches**

# Space-Light 9,1 Kg

- Depth 220 cm, width 200 cm, adjustable rear height from 235 to 250 cm
- Roof and walls in polyester 210D, PU 1000 mm with taping
- The space-Light is suitable for caravan heights between 235 and 250 cm
- Three door panels : one zip-out front panel and two side doors with permanent ventilations
- Strong storm strap system
- Very light and very compact once folded





- Depth 220 cm, width 200 cm, adjustable rear height between 235 and 250 cm
- Roof and walls in polyester 210D, PU 1000 mm with taping
- 1 steel pole
- Three windows with mosquito net and permanent ventilation
- One zip-out front panel with door
- Strong storm strap system
- Draught skirt and wheel arch cover included



# Canopies

# Lubéron



The Lubéron is a sun canopy with 2 side walls. You can add a front wall to it and make it to full awning within minutes.

- Depth 235 cm
- 100 % PVC, easy to clean, patterned roof
- Available in all sizes C-J





# **Annexes**

These annexes fit with the awnings Soleria and Sancerre, with the porches Chamonix and Veranda and with the motor annexes Coachmann and Autovilla.





# Tall annexe





An inner tent with sewn-in groundsheet is available, that turns the tall annexe into a particularly large and comfortable bedroom annexe

- 130 cm x 200 cm
- 100 % acrylic walls
- Front wall with mosquito net and zipped cover

## **B**edroom annexe



- 190 cm x 147 cm
- 100 % acrylic walls, roof in coated polyester
- Sewn-in PVC groundsheet
- Available in 4 colours







#### **DREAM ABOUT YOUR HOLIDAYS...**



Your local dealer



### Determine the right size of your awning

... according to your caravan

For accurate measure of your awning, take the length of your caravan from ground to ground. Eurovent awnings have a special flap on both sides allowing them to fit all types of caravans. For caravan with an aerodynamic front profile, take the length of the profiled side at 1.80 m from the ground without following the rail.

SIZES/TYPE		8.05 >	8.40 m	<b>3</b>	9.80	>	10.15 m	1
6.65 > 7.00 m	A	8.40 >	8.75 m	•	10.15	>	10.50 m	K
7.00 > 7.35 m	B	8.75 >	9.10 m	G	10.50	>	10.90 m	
7.35 > 7.70 m	0	9.10 >	9.45 m		10.90	>	11.30 m	M
7.70 > 8.05 m	0	9.45 >	9.80 m	0				

	SOLERIA	SANCERRE	CHAMONIX	VERANDA	ANJOU
GROUND DEPTH (cm)	240	250	250	250	180
MATERIALS					
ROOF					
Patterned roof	•	•			
FRONT AND SIDES					
100 % acrylic walls	•	•	•	•	
Polyester walls					•
FEATURES					
SIDE WALLS					
Removable and interchangeable	•	•	•	•	
FRONT WALL					
Removable	•	•	•	•	•
FRAME					
Steel frame	•	•			•
Alloy frame			•	•	
Optional fibre glass frame	•	•			
WEIGHT					14 kg
Steel frame	28 kg	36 kg	-	-	-
Fibre glass frame (size E)	21 kg	25,9 kg		-	-
Alloy frame	-	-	19 kg	25 kg	-
SPECIFICATIONS					
Flap for aerodynamic caravans	•	•			
Storm guying points	•	•			
Ventilations under canopy	•		•	•	•
Ventilation window with cover		•			
TRIFIX fixing system	•	•	•	•	•
OPTIONS					
Bedroom annex	•	•	•	•	
Tall annex	•	•	•	•	

